

January 2013



SC No Polish Connector





New Product Introduction

OL-MD-10001A © 2013 Olabs Technology Company Ltd. All rights reserved. This information subject to change without prior notice.



Outline

I. Current Situation of FTTH

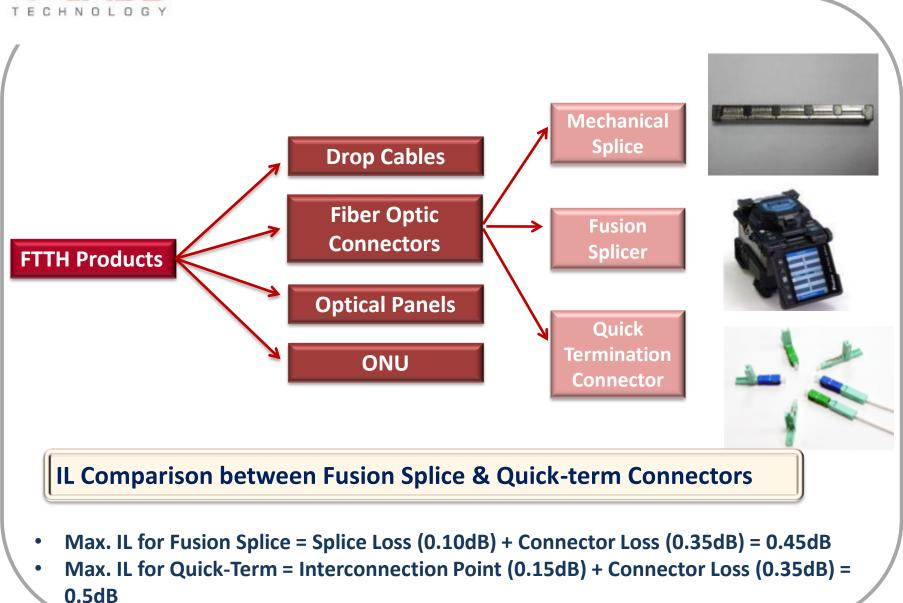
II. Product Design and Performance

III. Product Strength & Features

IV. Reliability & Test



I. Current Situation of FTTH





I. Current Situation of FTTH

Advantages & Disadvantages of Fusion Splice



- Highly reliable
- Durable
- Special device to detect errors and alert operators

- Disadvantages
- Needs electricity or battery for operation
- High operation and maintenance cost
- Needs well-trained operators
- Time consuming

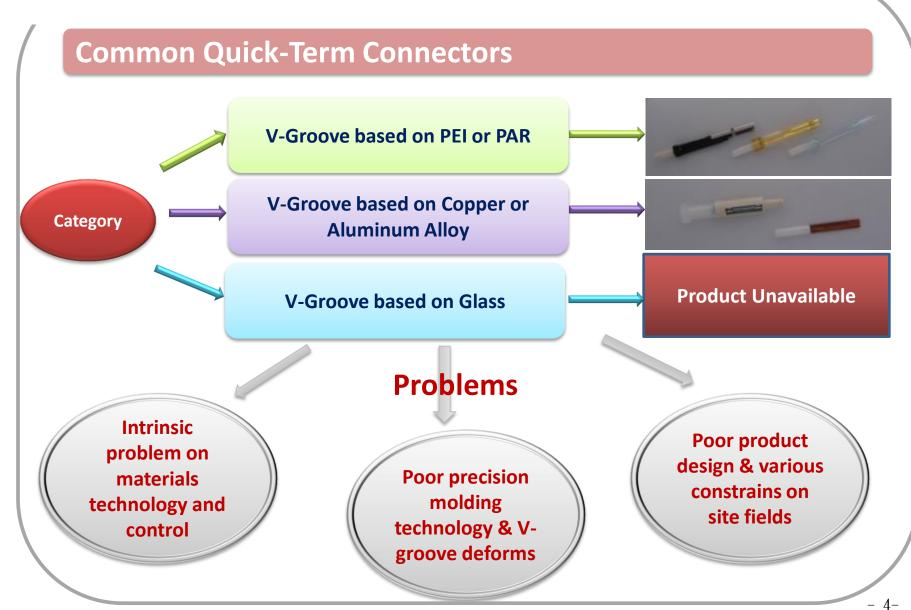




Fusion Splice

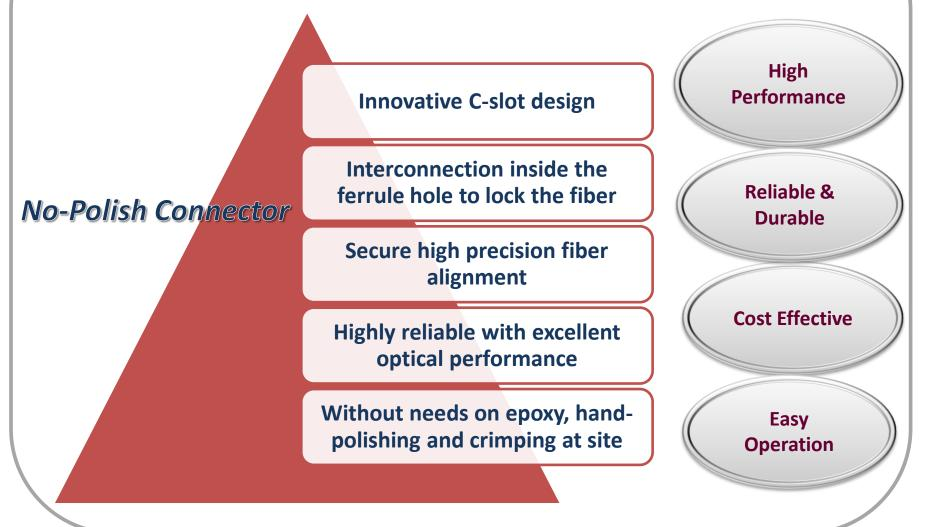


I. Current Situation of FTTH












II. Product Design and Performance

Align and lock the fiber by the step inside ferrule hole, cable to be fixed and clipped at the back

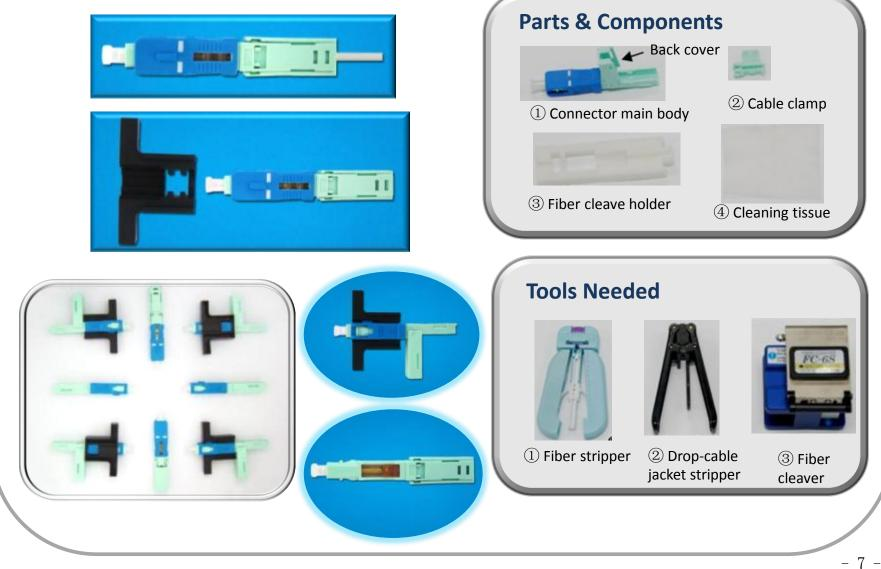


Use the ceramic ferrule hole to hold the embedded fiber and incoming fiber, which ensures the best coaxial and allows the best fibers alignment



II. Product Design and Performance

/ Product Illustration





Specifications				
Connector Type	SC Singlemode			
Ferrule Type	Ceramic			
Cable Type	Drop Cable			
Operating Temperature	-40°C ~ +85°C			
Mechanical Performance	Straight pulling force 30N *			
Mating Durability	< 0.1dB after 500 mating			
Insertion Loss	Typical0.15 dBMaximum0.40 dB			
Return Loss	Return Loss 55dB			



C-Slot replace V-Groove --- Patent Design

Fundamental problems with conventional options :

- **1.** Deforming V-groove lead to bad fiber connection
- Thermal expansion and contraction lead to unstable performance in temperature change, and unsustainable in extreme temperature -40°C ~ +85°C
- 3. Low rigidity of plastic, lead to V-Groove deformation or deterioration
- 4. Easily deform or rust for plastic or metal materials, lead to bad connection



Interconnection inside the ferrule hole – High precision (Patent Design)

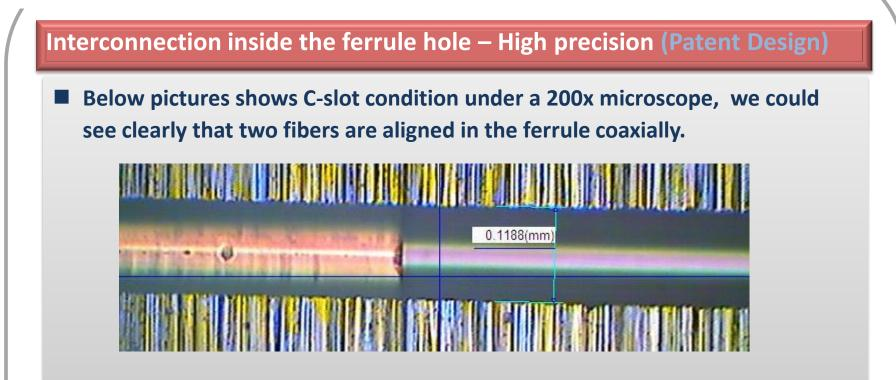
- One of the greatest challenges is to tackle the material extraction caused by extreme high temperature (several hundred degrees) during molding formation.
- The V-Groove technology requires the deviation of fiber alignment less than 1µm, that implies the V-Groove precision has to be controlled in < 1µm, it is extremely difficult to achieve.

Below pictures shows v-groove condition under a 200x microscope.



From the pictures, we could see clearly that v-groove deforms obviously, which lead to fiber mis-alignment and will create high optical loss.





- Normally, the ID of ferrule is 1μm larger than fiber OD.
- By adapting special material to tighten the contact of 2 fibers inside the ferrule, a higher precision of fiber alignment could be further secured.



Ceramic delivers excellent compatibility and low thermal expansion coefficient

- Ceramic material assures minimal change of insertion loss value under extreme temperature change.
- Under the temperature cycle test of -40 °C ~ +85 °C, change of insertion loss is only Δ IL < 0.1dB.</p>
- Although most of the other products are able to sustains Δ IL @ 0.3dB during high-low temperature change, it is difficult to guarantee the stability during gradual aging process.
- The table below shows the coefficient for optical performance during temperature change by comparing ceramic and plastic material.

Material	Coefficient of Thermal Expansion	Presumed Locking Distance	Installation Temperature	Operation Temperature	Distance between Two Fibers	Operation Loss
Ceramic	10×10^-6	8mm	-10°C	50°C	4um	0.005dB
Plastic	50×10^6	8mm	-10°C	50°C	20um	0.124dB



Ceramic has distinctive rigidity -- Non-deformed interconnection point

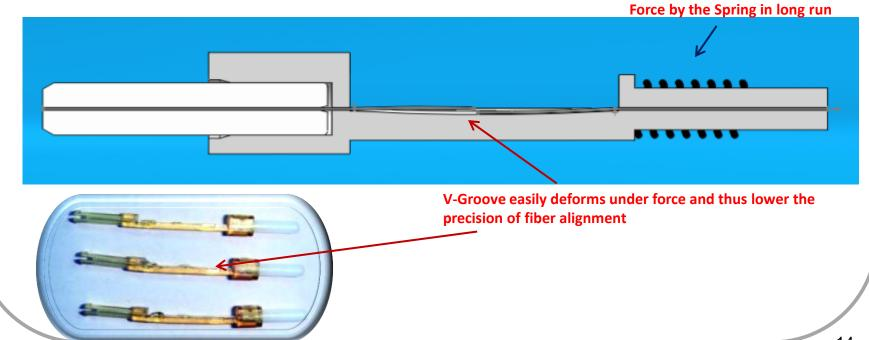
- For V-groove plastic ferrule, fiber is locked and forced by unnecessary pressure, which causes deformation of fiber in long run.
- Ceramic ferrule can provide superior bending strength than those of plastic ferrules.
- The innovative C-slot design on ceramic ferrule allows fiber interconnection inside the ferrule hole without giving unnecessary pressure.
- Thus, assure the interconnection point is non-deformed.





C-Slot design ensure Non-deformation

- Most of the plastic ferrule's V-Groove design uses a spring at the back to push forward the incoming fiber & to make the fibers be tightly connected.
- It causes extra pressure at the bottom part of the plastic V-groove, in long run, the V-Groove will deform unavoidably.
- Our innovative C-Slot ceramic ferrule avoid this problem.





Longer durability with good performance

- Ceramic ferrule is the key to guarantee longer product life.
- Ceramic ferrules passed the high pressure temperature test and temperature cycle test of -85°C ~ +85°C, ensure superior surface roughness, aging resistance, fulfill excellent inner and outer finishing, flatness and precision for interconnection.

Easy handling for field termination with high yield rate

- Extremely user-friendly design cater for field termination.
- Provides tailor-made fiber cleaving "Positioning Gasket" to ensure appropriate fiber cleaving length.
- C-Slot inner core insides ferrule facilitates easy fiber thread-through.
- Enhance installation efficiency and to achieve excellent yield rate.



1. Overall Test Results

	3rd Party Test		Internal Test	
Types of Testing	Nos. of Sample	Testing Cycle (Month)	Nos. of Sample	Testing Cycle (Month)
Test 1 Insertion Loss Return Loss Average Assembly Time One-time Success Rate	40	24	100	6
Test 2 Repeatability Low Temperature	6	24	12	6
Test 3 High-low Temperature Cycle Vibration (Sine) Drop Test	6	24	12	6
Test 4 High Temperature Mechanical Durability	6	24	12	6
Test 5 Hot & Humidity Tension Torsion (for cable)	6	24	12	6
Test 6 Ingress Protection	4	24	12	6
Test 7 Assembly Repeatability	4	24	12	6



2. Result of Particular Test (a)



High-Low Temperature Cycle Test

Conditions :

- Max High Temperature : Ta = +85 °C
- Max Low Temperature : Tb = -40 °C
- Cycles : 21 cycles (8hrs/cycle), 168 hrs in total

Requirements :

• IR : ≤0.3dB, RL : ≤5dB

Results :

- IR : ≤0.05dB, RL : ≤1.5dB
- No mechanical damage, deformation cracking or relaxing

Online Test Result :

• IL : ≤2dB, RL : ≤0.1dB



2. Result of Particular Test (b)



Low Temperature Test

Conditions :

- Temperature : -40 °C
- Duration : 96h

Requirements :

• IL : ≤0.3dB, RL : ≤5dB

Results :

- IL : ≤0.04dB, RL : ≤1.7dB
- No mechanical damage, deformation cracking or relaxing

Online Test Result :

• IL : ≤0.1dB, RL : ≤2dB



2. Result of Particular Test (c)



Vibration Test (Sine)

Conditions :

- Frequency Range : 10-50Hz
- Sweep frequency : 45 times/mins
- Amplitude : 0.75mm single amplitude
- Duration and Direction : 3 directions,
 2 hour for each

Requirements :

• IL : ≤0.3dB, RL : ≤5dB

Results :

- IL : ≤0.05dB, RL : ≤1.3dB
- No mechanical damage, No obvious scratches on ferrules surface



2. Result of Particular Test (d)



Drop Test

Conditions :

- Height : 1.5m above samples head
- Times : 8 times

Requirement :

• IL : ≤0.3dB, RL : ≤5dB

Results :

- IL : ≤0.06dB, RL : ≤1.2dB
- No mechanical damage, deformation cracking or relaxing



2. Result of Particular Test (e)



High Temperature Test

Conditions :

- Temperature : +85 °C
- Duration : 96h

Requirements :

• IL : ≤0.3dB, RL : ≤5dB

Results :

- IL : ≤0.07dB, RL : ≤2.5dB
- No mechanical damage, deformation cracking or relaxing

Online Test Result :

• IL : ≤0.1dB, RL : ≤3dB



2. Result of Particular Test (f)



Humidity and Hot Test

Conditions :

- Temperature : +75 °C
- Humidity Rate : 95%
- Duration : 96h

Requirements :

• IL : ≤0.3dB, RL : ≤5dB

Results :

- IL : ≤0.05dB, RL : ≤1.7dB
- No mechanical damage, deformation cracking or relaxing

Online Test Result :

• IL : ≤0.1dB, RL : ≤2dB



2. Result of Particular Test (g)



Tension Test

Conditions :

- Load : 20N (online test), 30N (offline test)
- Duration : 2 mins
- Distance : 22-28 cm

Requirements :

• IL : ≤0.3dB, RL : ≤5dB

Results :

- IL : ≤0.03dB, RL : ≤0.7dB
- No mechanical damage, deformation cracking or relaxing

Online Test Result :

• IL : ≤0.03dB, RL : ≤0.7dB



2. Result of Particular Test (h)



Torsion Test

Conditions :

- Load : 15N
- Distance : 22-28 cm
- Times : 200 times
- Pulling Frequency : 10 times/ mins

Requirements :

• IL : ≤0.3dB, RL : ≤5dB

Results :

- IL : ≤0.02dB, RL : ≤0.4dB
- No mechanical damage, deformation cracking or relaxing



2. Result of Particular Test (i)



Ingress Protection Test

Conditions:

- Container Environments:
 25+2°C running water
- Duration : 168 hrs

Requirements:

• IL : ≤0.3dB, RL : ≤5dB

Results:

- IL : ≤0.09dB, RL : ≤1.4dB
- No mechanical damage, deformation cracking or relaxing